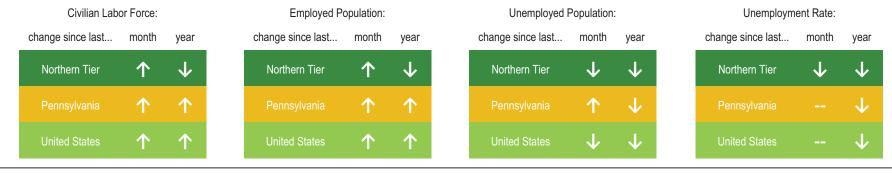
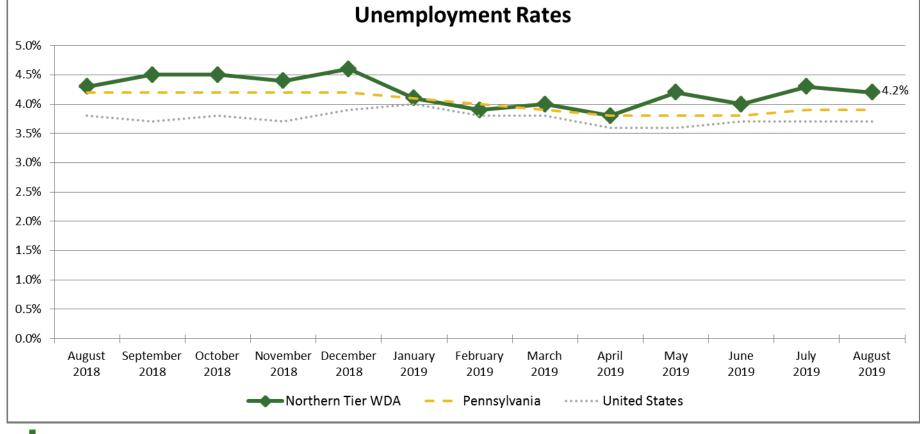
# Northern Tier Labor Market Status Report -- August 2019





312 Main Street northern tier Towanda, PA 18848 regional 570.265.1515 (P) planning & 570.265.7585 (F) development www.northerntier.org

commission

Preliminary August 2019 seasonally adjusted data (downloaded October 2019)

Provided by the Center for Workforce Information and Analysis (CWIA), Pennsylvania Department of Labor and Industry. CWIA is not liable for the content as presented nor does CWIA necessarily endorse the statements made herein.

## **August 2019**

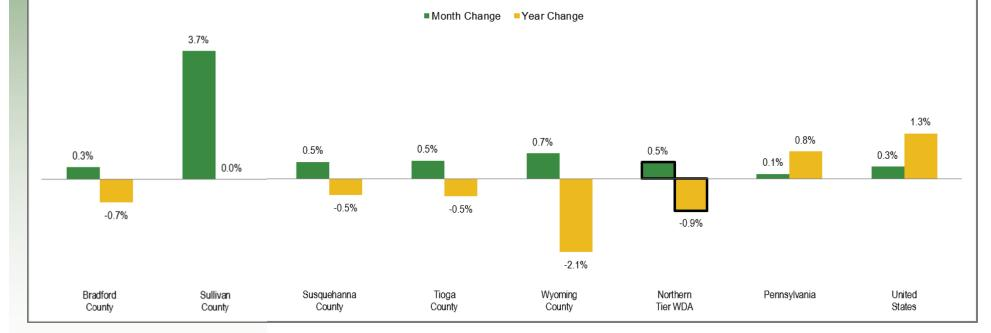
### **Civilian Labor Force**

Bradford County	29,100
Sullivan County	2,800
Susquehanna County	20,700
Tioga County	19,200
Wyoming County	13,800

The labor force is comprised of individuals who are working, waiting for a layoff to end, or are actively seeking work. The graph below highlights changes in the civilian labor force as a percentage of the area's total civilian labor force.

		Change Since	
	August 2019	July 2019	August 2018
Northern Tier	85,600	400	-800
Pennsylvania	6,479,000	9,000	51,000
United States	163,922,000	571,000	2,120,000

#### Percent Change in Civilian Labor Force: August 2019





Preliminary August 2019 seasonally adjusted data (downloaded October 2019) Provided by the Center for Workforce Information and Analysis (CWIA), Pennsylvania Department of Labor and Industry. CWIA is not liable for the content as presented nor does CWIA necessarily endorse the statements made herein.

## **August 2019**

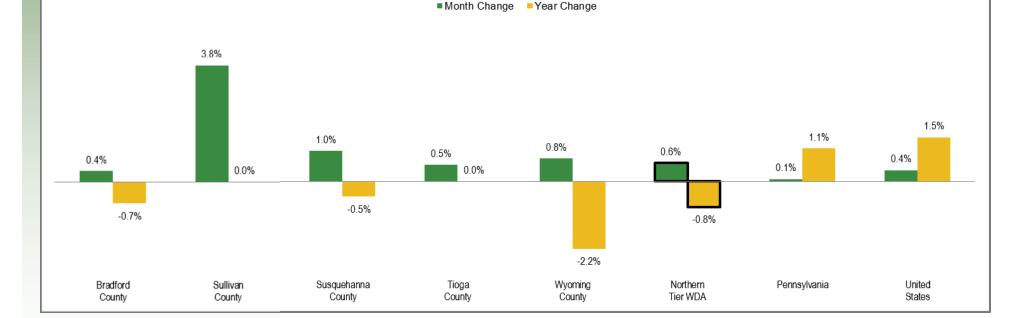
### **Employed Population**

Bradford County	27,900
Sullivan County	2,700
Susquehanna County	19,900
Tioga County	18,300
Wyoming County	13,200

The employed population includes individuals who are working. The graph below highlights changes in employment as a percentage of the area's total employment.

		Change Since	
	August 2019	July 2019	August 2018
Northern Tier	82,000	500	-700
Pennsylvania	6,225,000	5,000	67,000
United States	157,878,000	590,000	2,274,000

#### Percent Change in Employed Population: August 2019



312 Main Street Towanda, PA 18848 570.265.1515 (P) 570.265.7585 (F) www.northerntier.org

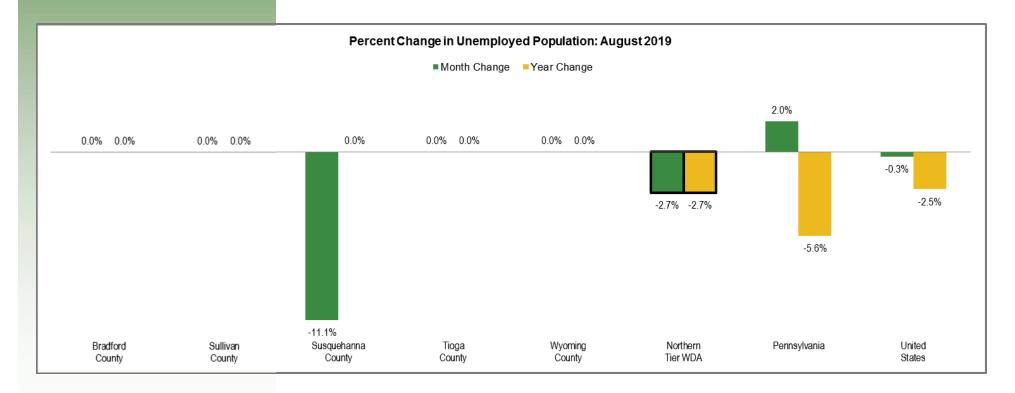
Preliminary August 2019 seasonally adjusted data (downloaded October 2019) Provided by the Center for Workforce Information and Analysis (CWIA), Pennsylvania Department of Labor and Industry. CWIA is not liable for the content as presented nor does CWIA necessarily endorse the statements made herein.

### **Unemployed Population**

Bradford County	1,200
Sullivan County	100
Susquehanna County	800
Tioga County	900
Wyoming County	600

The unemployed population is made up of individuals who are not working, but are waiting for a layoff to end or are actively seeking work. The graph below highlights changes in unemployment as a percentage of the area's total unemployment.

		Change Since	
	August 2019	July 2019	August 2018
Northern Tier	3,600	-100	-100
Pennsylvania	255,000	5,000	-15,000
United States	6,044,000	-19,000	-153,000





Preliminary August 2019 seasonally adjusted data (downloaded October 2019) Provided by the Center for Workforce Information and Analysis (CWIA), Pennsylvania Department of Labor and Industry. CWIA is not liable for the content as presented nor does CWIA necessarily endorse the statements made herein.

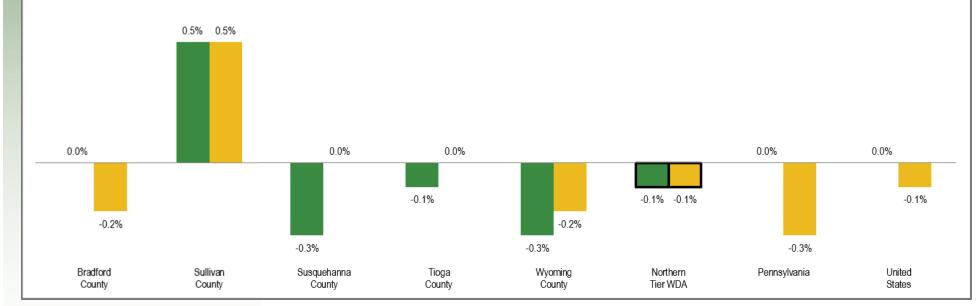
## **August 2019**

### **Unemployment Rates**

	August 2019	July 2019	August 2018
Bradford County	4.0%	4.0%	4.2%
Sullivan County	4.7%	4.2%	4.2%
Susquehanna County	3.9%	4.2%	3.9%
Tioga County	4.8%	4.9%	4.8%
Wyoming County	4.2%	4.5%	4.4%
Northern Tier	4.2%	4.3%	4.3%
Pennsylvania	3.9%	3.9%	4.2%
United States	3.7%	3.7%	3.8%

The unemployment rate represents the proportion of individuals in the civilian labor force who are not working, but are waiting for a layoff to end or are actively seeking work. The graph below highlights changes in unemployment rates.

#### Change in Unemployment Rate: August 2019



Month Change Year Change



Preliminary August 2019 seasonally adjusted data (downloaded October 2019) Provided by the Center for Workforce Information and Analysis (CWIA), Pennsylvania Department of Labor and Industry. CWIA is not liable for the content as presented nor does CWIA necessarily endorse the statements made herein.